

## FLETC.gov Web Performance Metrics



#### Session Details

	Average session duration 🔹	Engaged	sess	ions
1.	00:02:17		51	,168
		1 - 1 / 1	<	>

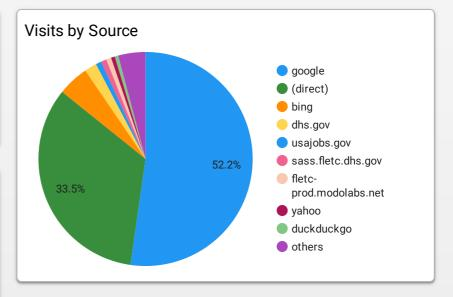
#### Pageviews and Engagement

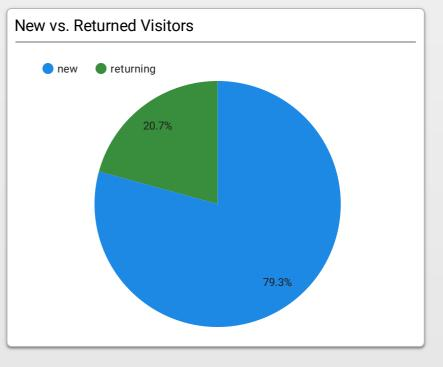
	Views •	Engagement rate
1.	225,139	47.53%
		1-1/1 < >

. |

Active Users	
Active users	30-day active users 🔹
1 86,530	151,791
	1-1/1 < >

Top Overall Pages			
	Page title	Viev	vs •
1.	Frontpage   Federal Law Enforcement Training Centers		1,322
2.	Training Catalog   Federal Law Enforcement Training Centers		606
3.	Glynco, Georgia   Federal Law Enforcement Training Centers		218
4.	Physical Efficiency Battery (PEB)   Federal Law Enforcement Training Centers		124
5.	FedBizOpps   Federal Law Enforcement Training Centers		108
6.	Artesia Assigned Housing   Federal Law Enforcement Training Centers		99
7.	Careers and Internships   Federal Law Enforcement Training Centers		97
8.	Criminal Investigator Training Program   Federal Law Enforcement Training Centers		97
9.	Artesia, New Mexico   Federal Law Enforcement 85 Training Centers		
10.	Glynco Campus Life   Federal Law Enforcement Training Centers		83
	1 - 100 / 303	<	>





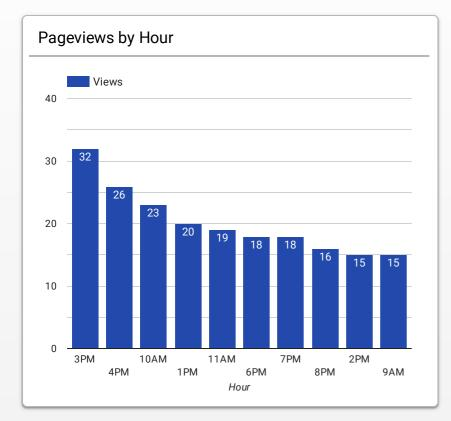
## FLETC All Website Data -

Dec 1, 2023 - Dec 31, 2023

•



# **FLETC.gov Web Performance Metrics**



### Sessions and Pageviews by Source / Medium

	Session source / medium		Sessions
1.	google / organic		53,991
2.	bing / organic		5,252
3.	dhs.gov / referral		1,785
4.	sass.fletc.dhs.gov / referral		904
5.	usajobs.gov / referral		880
6.	yahoo / organic		622
7.	duckduckgo / organic		639
8.	fletc-prod.modolabs.net / ref		641
9.	ncis.navy.mil / referral		231
10.	m.facebook.com / referral	1 - 100 / 325	319 < >

Sessions by Device Category			
	Device category	Sessions •	
1.	desktop	79,693	
2.	mobile	41,621	
3.	tablet	750	
		1-3/3 < >	