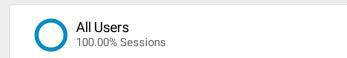
FLETC.gov Web Performance Metrics

Apr 1, 2023 - Apr 30, 2023



Total Visits	
93,221 % of Total: 100.00 % (93,221)	~~~
Avg. Visit Duration	
00:01:57 Avg for View: 00:01:57 (0.00%)	
Pageviews	
251,593 % of Total: 100.00 % (251,593)	~~~
Unique Visitors	
75,017 % of Total: 100.00% (75,017)	~~~
Avg. Pages / Visit	
2.70 Avg for View: 2.70 (0.00%)	

Unique Visitors	
75,017 % of Total: 100.00% (75,017)	~~~
Avg. Pages / Visit	
2.70 Avg for View: 2.70 (0.00%)	
Avg. Time on Page	
00:01:09 Avg for View: 00:01:09 (0.00%)	
Bounce Rate	
53.51% Avg for View: 53.51% (0.00%)	

37,195 28,194	Bounce Rate 37.68% 40.06%
·	
28,194	40.06%
15,157	50.28%
5,293	43.47%
4,960	10.10%
4,651	36.57%
4,211	50.62%
3,998	52.23%
3,849	61.90%
3,467	87.80%
	4,651 4,211 3,998 3,849





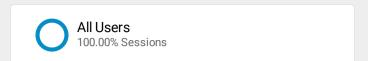
■ google ■ (direct) ■ bing ■ dhs.gov ■ sass.fletc.dhs.gov ■ Other

Visits by Source

Social Network	Sessions
Facebook	235
Twitter	75
reddit	62
LinkedIn	56
Instagram	53
YouTube	18
Instagram Stories	4
Quora	2
Snapchat	1
WordPress	1

FLETC.gov Search Performance Metrics

Apr 1, 2023 - Apr 30, 2023

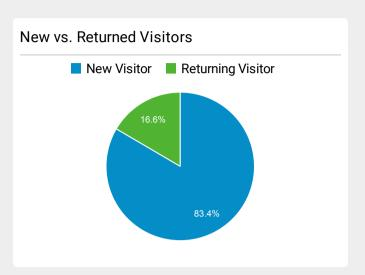


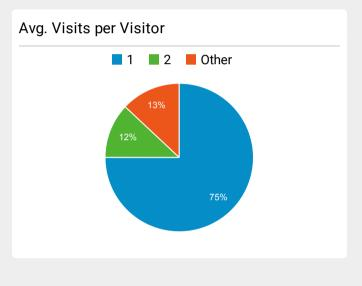
Visits to DHS.gov	
93,221 % of Total: 100.00% (93,221)	~~~
Total Internal Searches	
0 % of Total: 0.00 % (0)	
Total External Searches (Google)	
64,420	

% of Total: **69.10% (93,221)**

Top Internal Searches by Search Term					
Search Term	Total Unique Searches	Organic Searches			
	There is no data for this view.				







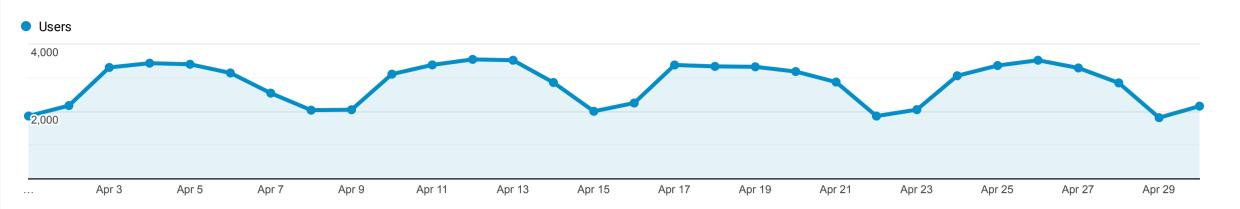
Overview

All Users
100.00% Users

Apr 1, 2023 - Apr 30, 2023

Explorer

Summary



Device Category	Acquisition			Behavior			Conversions		
	Users 🔱	New Users	Sessions	Bounce Rate	Pages / Session	Avg. Session Duration	Goal Conversion Rate	Goal Completions	Goal Value
	75,017 % of Total: 100.00% (75,017)	69,916 % of Total: 100.09% (69,850)	93,221 % of Total: 100.00% (93,221)	53.51% Avg for View: 53.51% (0.00%)	2.70 Avg for View: 2.70 (0.00%)	00:01:57 Avg for View: 00:01:57 (0.00%)	0.00% Avg for View: 0.00% (0.00%)	% of Total: 0.00% (0)	\$0.00 % of Total: 0.00% (\$0.00)
1. mobile	39,672 (52.98%)	38,493 (55.06%)	50,199 (53.85%)	55.88%	2.31	00:01:36	0.00%	0 (0.00%)	\$0.00 (0.00%)
2. desktop	34,452 (46.01%)	30,707 (43.92%)	42,114 (45.18%)	50.74%	3.16	00:02:23	0.00%	0 (0.00%)	\$0.00 (0.00%)
3. tablet	760 (1.01%)	716 (1.02%)	908 (0.97%)	51.54%	2.59	00:02:06	0.00%	0 (0.00%)	\$0.00 (0.00%)

Rows 1 - 3 of 3